# **Tropical Journal of Natural Product Research**

Available online at <a href="https://www.tjnpr.org">https://www.tjnpr.org</a>

**Original Research Article** 



## Efficacy of Aromatic and Medicinal Plant Powders against *Callosobruchus maculatus* F. (Chrysomelidae: Bruchinae)

Allali Aimad<sup>1</sup>\*, Rezouki Sanae<sup>1</sup>, Touati Najat<sup>1</sup>, Eloutassi Noureddine<sup>2</sup>, Fadli Mohamed<sup>1</sup>

<sup>1</sup>Laboratory of Plant, Animal and Agro-industry Productions, Faculty of Sciences, University of Ibn Tofail (ITU), Kenitra Morocco <sup>2</sup>Regional Center for the Trades of Education and Training (CRMEF), Fez-Morocco

#### ARTICLE INFO

ABSTRACT

Article history: Received 03 February 2021 Revised 20 April 2021 Accepted 15 May 2021 Published online 03 June 2021

**Copyright:** © 2021 Aimad *et al.* This is an openaccess article distributed under the terms of the <u>Creative Commons</u> Attribution License, which permits unrestricted use, distribution, and reproduction in any medium, provided the original author and source are credited. The cowpea bruchid *Callossobruchus maculatus* Fab. (Coleoptera: Chrysomelidae: Bruchinae) is the major pest of chickpea in storage. Thus, the present study aimed to evaluate the insecticidal properties of powders of 8 Moroccan aromatic plants on biological parameters of *C. maculatus*. The toxicity of the powders was assessed by measuring the parameters of the life cycle in a situation of non-choice under laboratory conditions ( $25 \pm 1^{\circ}$ C, 70–75% HR and a photoperiod of 14h (light) / 10h (darkness). The powder of *Mentha pulegium* has completely wiped out the population of the *Callosobruchus maculatus* (% IR=100%) 2%, 1% and 0.5% W/w. Similarly, *Mentha pulegium* powder retained seed weights, which remained significantly different (P < 0.01) from the control weight. Also, *Origanum compactum, Mentha rotundifolia* and *Inula viscosa* have significantly reduced (P < 0.01) the population of bruchids, the percentage reduction reached (% IR=97.5, % IR = 89.32, and % IR = 27, 38% by the highest 2%). The other plants show no significant difference from the control. The results therefore suggest that *Mentha pulegium* powder has an insecticide potential similar to those of conventional insecticides and could be an alternative method against infestations and damage caused by *C. maculatus* in stored products.

Keywords: Callosobruchus maculatus, Plant, Biological control, Morocco.

## Introduction

In Morocco, legumes have always played an important role in different aspects, namely food security and nutrition, agriculture and environment, and socio-economics. Indeed, in addition to ensuring the balance of human and animal nutrition, food legumes contribute strongly to regenerate soil fertility and ensure the sustainability of production systems. Economically and socially, food legumes are grown by smallholder farmers, which guarantee workdays and income for rural families.<sup>1,2</sup>

*Callosobruchus maculatus* is a cosmopolitan pest of food legume seeds in many parts of Africa where a large proportion of the rural population lives on vegetable crops.<sup>3</sup> This pest causes significant damage and induces losses in quality and quantity of stored legumes, especially a deterioration of its ability of germination.<sup>4-6</sup> Morocco is a biogeographical unit whose characteristics shape a completely original natural setting. Through its geographical contrasts, it offers a varied range of bioclimates allowing the installation of a rich flora with marked endemism.<sup>7.8</sup> Alongside this particularly promising natural context, Morocco has an ancestral know-how that has been preserved over the centuries.<sup>9</sup> Farmers have been using plants for a long time, some parts of which, such as leaves, flowers, fruits, etc., have insect-repellent and/or insecticide potential.<sup>10,11</sup>

Natural compounds of plant origin are biodegradable, often of low toxicity to mammals, and represent a low hazard to the environment if used in small quantities.

\*Corresponding author. E mail: <u>bioallali@gmail.com</u> Tel: +2120678673220

Citation: Aimad A, Sanae R, Najat T, Noureddine E, Mohamed F. Efficacy of Aromatic and Medicinal Plant Powders against *Callosobruchus maculatus* F. (Chrysomelidae: Bruchinae). Trop J Nat Prod Res. 2021; 5(5):838-843. doi.org/10.26538/tjnpr/v5i5.8

Official Journal of Natural Product Research Group, Faculty of Pharmacy, University of Benin, Benin City, Nigeria.

Recent research has focused on alternatives to chemicals for pest control in developing countries. Various studies have demonstrated the efficacy of several plants as protective agents.<sup>12-15</sup>

*Piper nigrum* powder (Piperaceae) has caused a significant reduction in the bruchids population in cowpea stocks,<sup>16</sup> and similar results were obtained with Neem powder (*Azadirachta indica* A. Juss).<sup>17</sup> Essential oils of *Ocimum gratissimum* L, and *Ocimum basilicum* L. have been successfully used against C. *maculatus*.<sup>18</sup> Some post-harvest storage methods may also be useful to reducing cowpea bruch infestations as part of an integrated pest management approach.<sup>19,20</sup> The objective of this study is to evaluate the effect of the application of several Moroccan plants in powder form on the longevity, fecundity, emergence rate and duration of the larval phase of *C. maculatus*.

#### **Materials and Methods**

#### Chickpea used

Chickpea (*Cicer arietinum*) seeds were cleaned and frozen at  $-18^{\circ}$ C for 1 week, then dried in an oven at 60°C for 1 week to ensure the absence of viable insects inside the seeds without the use of chemicals.<sup>21</sup> Seeds were stored in airtight plastic jars at room temperature before use.

#### Mass rearing of insects

The species studied is *Callosobruchus maculatus*, it was obtained from a sample of chickpea from a stock in the city of Fez. It is maintained by mass rearing at laboratory level in 1.5 liter glass jars in the presence of chickpea seeds (*Cicer arietinum*). The jars are kept in a climatic chamber at a temperature of  $25 \pm 1^{\circ}$ C, a relative humidity of  $70 \pm 5\%$  and a photoperiod of 14h (light) / 10h (dark) for several successive generations.

#### Collection and preparation of plant material

The identity of the plants used is presented in Table 1. Samples plants are collected from their natural ecosystem dried in the shade, the powder were obtained by grinding with an electric mill.

Scientific name of plants	Family	Local name	Plant type	Harvesting site	Harvest period
Origanum compactum	Lamiaceae	zaatar	spontaneous	Taounate	June 2019
Inula viscosa	Asteraceae	magramane /	spontaneous	Fez	June 2019
		tirihla			
Rosmarinus officinalis	Lamiaceae	azir	spontaneous	Boulemane	April 2019
Calamintha officinalis	Lamiaceae	minta	spontaneous	Taounate	April 2019
Myrtus communis	Lamiaceae	Ariihan	spontaneous	Taounate	April 2019
Mentha rotundifolia	Lamiaceae	Marseta	spontaneous	Taounate	April 2019
Artemisia herba alba	Asteraceae	chih	spontaneous	Boulemane	July 2019
Mentha pulegium	Lamiaceae	fliyou	spontaneous	Taounate	April 2019

Table 1: List of plants tested for their bio-insecticidal effects against C. maculatus

The powders were sifted (mesh size: 1mm2) to get fine powders.<sup>16</sup> The choice of the "test concentration" was made with reference to the study by Lale<sup>22</sup> who reported that the concentration of plant powder should not be higher than 2.0% w/w to be economically justified.

#### Biological tests

All the tests were carried out under the same conditions. Untreated seeds were used as controls for each experiment and seeds treated with a commercial chemical insecticide (permethrin) were used as a positive control. For each test, 25.0 g of seeds and 0.50 g of plant powder (i.e., 2% w/w) were carefully agitated in a 9-cm Petri plate for two minutes. Five males and five females were released into each of three replicate plates for each plant species 6.23. Plants that showed remarkable biocidal effect against the insect C. *maculatus* were selected and tested at several doses of 2%, 1%, 0.5%, and 0.25%.

Daily observation was carried out for 9 days and mortality data on adult bruchids were collected and recorded every 24 hours. The percentage of mortality was calculated using the standard formula:

## Number of dead individuals x 100 Total number of individuals of C. maculautus

The adult survival time in days was recorded and the total number of eggs was counted. Petri dishes were incubated under standard conditions to allow the eggs to develop into adults. Emerging F1 adults were counted, sexed according to the method of Raina  $^{23}$  and removed from the seeds each day, and the seeds were weighed. Thus, information on the lifetime fecundity of females and the survival of the larval and pupal life of the beetle was collected. Two to five treatment sets (6 to 15 Petri dishes) were tested simultaneously with two sets of six dishes from the two controls.

The percentage reduction in adult emergence or inhibition rate (% IR) was determined by Tapondjou  $^{24}$  as follows:

% IR = (Cn - Tn) 100/Cn or:

Cn is the number of newly emerged insects in the untreated (control) jar.

Tn is the number of insects newly emerged in the treatments

#### Statistical analysis

The statistical software SPSS for Windows<sup>®</sup> (version 21.0) was used. The data were subjected to an analysis of unidirectional variance (ANOVA) to determine the difference between the extreme values of the group. Fisher's Least Significant Difference (LSD) test was used to separate significant from non-significant means at  $\alpha = 0.05$ .

## **Results and Discussion**

*Effect of plant material on the biological parameters of C. maculatus* The effect of plant powders on mortality, female fecundity, and emergence rate of *C. maculatus* is shown in Table 2 and 3.

Mortality rate varied significantly (P < 0.01) with treatment. All powders tested caused varying degrees of insect mortality after 1 day of exposure, reaching 100% mortality in 9 days in most tests. Mentha pulegium caused the highest mortality of bruchids at all exposure periods, and this mortality was relatively different from that caused by the rest of the powders. The effect of permethrin (positive control) which caused adult mortality was similar to that obtained with M. pulegium after 1 day of treatment. However, the powder of Inula viscosa, Origanum compactum, Calamintha officinalis, A. herba-alba Myrtus communis, and Rosmarinus officinalis showed moderate toxicity causing total adult mortality after 6 days. The fecundity of adult females of C. maculatus was significantly different (P < 0.01) according to the treatment. M. pulegium showed a total effect on oviposition of 0.33  $\pm$  0.58 eggs/5 females, similar to that of the positive control, followed by O. compactum with a mean of  $5.66 \pm 8.1$ eggs/5 females and M. rotundifolia with a mean of  $24 \pm 11.79$  eggs/5 females. The other plants showed an average effect, but still significant compared to the untreated control. Concerning the emergence rate, a total absence of emergence was registered in chickpea seeds treated with M. pulegium powders and the positive control; it was also significantly lower in the seeds protected with O. compactum, M. rotundifolia and I. viscosa powders, with a mean level of  $3 \pm 5.97$ ,  $12.33 \pm 11.37$  and  $61.67 \pm 27.43$  respectively. The other powders did not show significant effects on emergence rate. Through optimizing the doses of the plants that showed a very high biocidal effect at 2% (w/w), we were able to determine the optimal dose for toxicity. Figure 2 shows that the plant powders affect the longevity of the adults very significantly, M. pulegium caused an average total mortality of 100% at 1 day of exposure for the doses of 2%, 1% and 0.5%, for O. compactum and I. viscosa the total mortality was recorded after 6 days of exposure for the doses 2% and 1% and O. compactum after 9 days of exposure (Figure 2). The mortality decreased with the decrease of the doses. While for all control batches (untreated batches); an average mortality of 93.33% was recorded after 9 days of exposure. The numbers of eggs laid by C. maculatus females were also significantly different (P < 0.01) according to the treatment (Figure 3). The optimum dose that caused a total reduction in the number of eggs laid by C. maculatus in M. pulegium was 0.5% (w/w), followed by M. rotundifolia which significantly reduced fecundity by an average of 55 eggs/5 females and finally O. compactum and I. viscosa with an average fecundity of 105 and 112 eggs/5 females. Thus, the oviposition recorded in the control batches was on average 142 eggs/5 females. Regarding the rate of emergence (Figure 3), no individuals emerged in chickpea lots protected with 0.5% (w/w) M. pulegium. Emergence was also significantly low  $(3 \pm 1)$ individuals) in chickpea seeds protected with 2% (w/w) O. compactum and (12.33  $\pm$  1.7) in chickpea seeds protected with 2% (w/w) M. rotundifolia. In the control plots, the average number of emerging individuals reached a value of  $123 \pm 7.55$  individuals. The presence of toxic activity against insects is one of the most important values in plants, these insecticidal potentialities can be a real solution for pest control in storage systems to replace or even minimize the application

## ISSN 2616-0684 (Print) ISSN 2616-0692 (Electronic)

of chemical pesticides. In the present study, the plant species tested when applied as contact powders showed adulticidal, ovicidal and larvicidal activity against C. maculatus. The toxicity of the powder varies according to the species tested, the dose used and the exposure time; this toxicity is much greater at high doses. M. pulegium showed the greatest insecticidal activity against C. maculatus at an optimum dose of 0.5% (w/w). Their toxic effect on the insect did not differ significantly from that of the positive control throughout the exposure period. A complete reduction in fecundity and emergence confirms that M. pulegium has good bio-insecticidal potential for controlling C. *maculatus* beetle infestations. These results are in agreement with those obtained by Kumar et  $al^{25}$  who evaluated the effect of species of the mentha genus. This study showed an insecticidal activity mainly due to pulegone and menthone, major components of essential oils of M. pulegium<sup>26</sup> which are highly insecticidal against various crop pests. These terpene compounds play a repellent role at low concentrations and a lethal role at high concentrations.<sup>27</sup> Traditionally, plant powders have been mixed with stored seeds in Morocco since ancient times and could be used as a natural, safe and less expensive strategy to protect stored seeds from insect infestation.<sup>28</sup> The strategy used varies from region to another and seems to depend in part on the type and effectiveness of the flora available in the different regions.<sup>29-5</sup>

In a related study, Johnson et al.<sup>32</sup> reported that powder from the dry leaves of M. piperita at 0.4% (w/w) significantly reduced the fecundity of C. maculatus by more than 60% and the rate of emergence by more than 80%. In the same sense, the work of Kumar et al.3 on the genus of Mentha reports that the insecticidal properties of the different species of Mentha are generally related to its essential oils or plant extracts, which is correlated to their chemical composition. These results are more marked compared to those obtained by other authors who have worked on C. maculatus or other insects. O. compactum, M. rotundifolia and I. viscosa, are ranked second with significant biocidal activity achieving a percentage reduction of 97.5%, 89.32% and 27.38% respectively by a 2% w/w dose (Table 2). Our results are consistent with many other studies. Khalfi et al.<sup>33</sup> reported that O. compactum showed insecticidal activity against *Rhizopertha dominica* and that this activity increases with increasing dose. Benelli et al.,<sup>43</sup> added that the toxicity of *Origanum* syriacum tested against several insect pests is mainly due to its majority compound carvacrol which is the same majority compound in *O. compactum.* The vegetal materials' mechanisms of action are contact and fumigation<sup>34–38</sup>. The plant powders effectively protect the seeds against bruchid infestation and therefore do not present any risk to human health and the environment, unlike conventional insecticides.

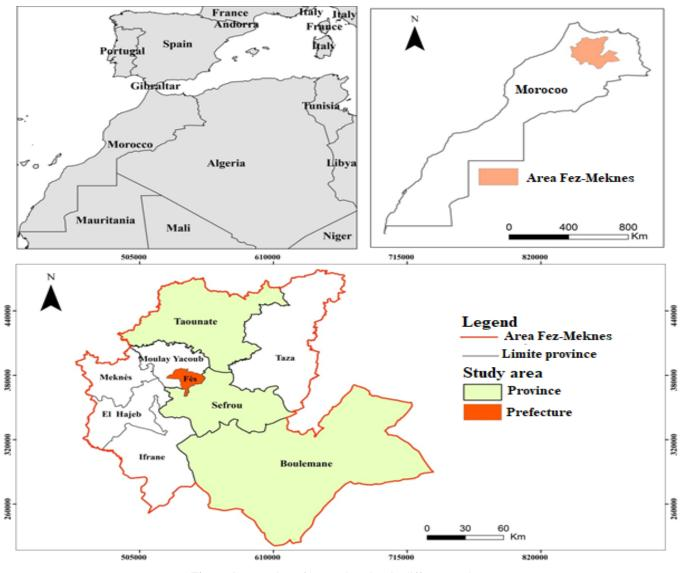


Figure 1: Location of harvesting sites in different study areas

	Mortality (% Mean ± SD)			
	1 day	3 days	6 days	9 days
Control	$0 \pm 0.0^{a}$	$3,33 \pm 5.77^{a}$	$56,67 \pm 11.55^{a}$	$96,67 \pm 5.77^{a}$
permethrin	$100 \pm 0.0^{\rm e}$	$100\pm0.0^k$	$100\pm0.0^{b}$	$100\pm0.0~^a$
I. viscosa	$23,33 \pm 15.27^{bc}$	$30\pm10^{bc}$	$93,33 \pm 5.77^{b}$	$100\pm0.0^{\:a}$
M. rotundifolia	$43,33 \pm 15.27^{cd}$	$56,\!67\pm5.77^{d}$	$93,33 \pm 5.77$ <sup>b</sup>	$100\pm0.0^{\:a}$
O. compactum	$10\pm17.32^{abc}$	$26,67\pm15.27^{bce}$	$73,33 \pm 15.27$ <sup>c</sup>	$100\pm0.0^{a}$
M.pulegium	$100 \pm 0.0^{\rm e}$	$100\pm0.0^k$	$100\pm0.0^{b}$	$100\pm0.0^{a}$
C. officinalis	$3,33\pm5.77^{abc}$	$30 \pm 10,0^{bce}$	$73,33 \pm 5.77$ °	$100\pm0.0^{\:a}$
M. communis	$0\pm0.0^{ab}$	$3,33\pm5.77^{ab}$	86, 67 $\pm$ 5.77 <sup>bc</sup>	$100\pm0.0^{\:a}$
A. herba-alba	$23,\!33\pm5.77^{\rm \ bcd}$	$40\pm17.32^{bdeg}$	$100\pm0.0^{\:b}$	$100\pm0.0^{a}$
R. officinalis	$10\pm17.32^{abc}$	$16,67\pm11.55^{bcei}$	$50\pm0.0^{a}$	$100\pm0.0\ ^{a}$

Table 2: Effect of plant powders [2% (w/w)] on the longevity of C. maculatus adults

Means in a column followed by the same letter are not significantly different and means followed by different letters are significant at P < 0.01 in the LSD test ( $\alpha = 0.05$ ).

Table 3: Effect of plant powders [2% (w/w)] on the biological parameters of C. maculates % IR: percentage of population reduction

	Number of eggs (Mean ± SD)	Emergence ( Mean ± SD)	Mean life cycle duration (Days)	% IR
Control	$132 \pm 12^{a}$	$114\pm6.57^a$	$29.33 \pm 1.15^{a}$	-
permethrin	$0\pm0.0$ $^{c}$	$0\pm0.0^{c}$	-	100
I. viscosa	$86.33 \pm 16.56^{ab}$	$61.67 \pm 27.43^{b}$	$42.67 \pm 4.16^{bc}$	27.38
M. rotundifolia	$24\pm11.79^{\rm c}$	$12.33 \pm 11.37^{\circ}$	$46.67 \pm 4.62^{cd}$	89.32
O. compactum	$5.66\pm8.1^{\ c}$	$3\pm5.97^{\circ}$	$53\pm0.00^{\text{e}}$	97.5
M.pulegium	$0.33 \pm 0.58$ <sup>c</sup>	$0\pm0.0^{ m c}$	-	100
C. officinalis	$82.33\pm33.31^{b}$	$68.67 \pm 26.76^{b}$	$43\pm3.61^{cdf}$	39.24
M. communis	$93.67 \pm 30.53$ <sup>ab</sup>	$83.67 \pm 32.01^{\ ab}$	$40.67\pm2.52^{bcfgh}$	26.85
A. herba-alba	$88.33 \pm 61.85 \ ^{ab}$	$79.33\pm23.03^b$	$39.33\pm2.31^{bcfgh}$	30.37
R. officinalis	$117 \pm 26,46^{ab}$	$102 \pm 27.87^{\ a}$	$41 \pm 1.73^{\mathrm{bcfgh}}$	11.09

Means in a column followed by the same letter are not significantly different and means followed by different letters are significant at P < 0.01 in the LSD test ( $\alpha = 0.05$ ).

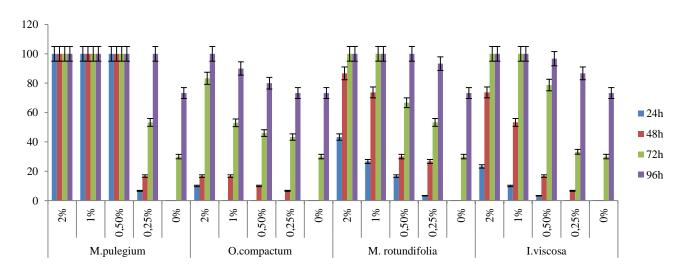


Figure 2: Effect of M. pulegium, O. compactum, M. rotundifolia and I. viscosa on the longevity of C. maculatus adults

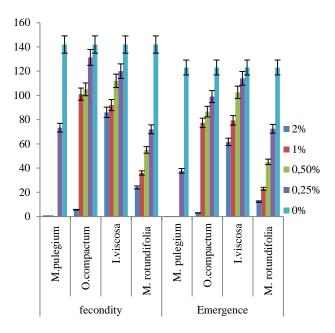


Figure 3: Effect of *M.pulegium*, *O. compactum*, *M. rotundifolia and I. viscosa* on the longevity of *C. maculatus* adults

#### Conclusion

The plant powders tested and in particular that of *mentha pulegium* have great potential to protect chickpea seeds from damage by *C. maculatus.* Farmers could use these locally available plant powders to preserve their chickpea seeds from *C. maculatus* attacks at stores. Given the well-documented difficulties associated with the design of synthetic chemicals, in addition to the hazardous effects, the costs associated with the use of synthetic insecticides, and the pest resistance problems of these chemicals, these traditional control methods may play a wiser role in the future of IPM programs. Although test plants are used in folk medicine and also in many pharmaceutical preparations and are probably relatively safe, experiments should be conducted to assess their phyto-toxicity on crops. Studies should be expanded to evaluate their mammalian safety, insecticidal mode of action and formulations for use in seed stores.

#### **Conflicts of Interest**

The authors declare no conflict of interest.

## **Authors' Declaration**

The authors hereby declare that the work presented in this article are original and that any liability for claims relating to the content of this article will be borne by them.

#### References

- El-Enany AE, Al-Anazi AD, Dief N, Al-Taisan WA. Role of antioxidant enzymes in amelioration of water deficit and waterlogging stresses on *Vigna sinensis* plants. J Biol Earth Sci. 2013; 3:144-153.
- 2. Mantri N, Basker N, Ford R, Pang E, Pardeshi V. The role of micro-ribonucleic acids in legumes with a focus on abiotic stress response. The Plant Gen. 2013; 6(3):1-14.
- Bidar F, Razmjou J, Golizadeh A, Asghar Fathi SA, Ebadollahi A, Naseri B. Effect of different legume seeds on life table parameters of cowpea weevil, *Callosobruchus maculatus* (F.) (Coleoptera: Chrysomelidae). J Stored Prods Res. 2021; 9:101755.

- Ilboudo Z, Dabiré LCB, Nébié RCH, Dicko IO, Dugravot S, Cortesero AM, Sanon A. Biological activity and persistence of four essential oils towards the main pest of stored cowpeas, *Callosobruchus maculatus* (F.) (Coleoptera: Bruchidae). J Stored Prod Res. 2010; 46(2):124-128.
- El-Miziani S, Lhaloui M, El Bouhssini R, Dahan A, Lamiri F, Gaboun F, Abbad Andaloussi F. Diagnosis of qualitative and quantitative damage caused by Bruchids on legumes in Morocco. Moroc J Plant Prot. 2016; 9:83-99.
- Allali A, Rezouki S, Bouchelta Y, Louasté B, Nechad I, Eloutassi N, Fadli M. Effect of host seed species and seed coat on the biological parameters of *Callosobruchus maculatus*. Int J Ento Res. 2020; 5:40-43.
- Fougrach H, Badri W, Malki M. Flore vasculaire rare et menacée du massif de Tazekka (région de Taza, Maroc). Bul de l'Instit Sci Rab Sec Sci de la Vie. 2007; 29:1-10.
- Khabbach A, Libiad M, Ennabili A. Production et commercialisation des ressources végétales dans la province de Taza (Nord du Maroc). Rev AFN Maroc. 2012; 6:6-8.
- Mehdioui R and Kahouadji A. Etude ethnobotanique auprès de la population riveraine de la forêt d'Amsittène : cas de la Commune d'Imi n'Tlit (Province d'Essaouira). Bul de l'Instit Sci Rab Sec Sci de la Vie. 2007; 29:11-20.
- Qin W, Huang S, Li C, Chen S, Peng Z. Biological activity of the essential oil from the leaves of Piper sarmentosum Roxb. (Piperaceae) and its chemical constituents on Brontispa longissima (Gestro) (Coleoptera: Hispidae). Pest Biochem Physiol. 2010; 96:132-139.
- Allali A, Rezouki S, Louasté B, Bouchelta Y, Kamli T, Eloutassi N, Fadli M. Study of the nutritional quality and germination capacity of cicer arietinum infested by *callosobruchus maculatus* (Fab.). Plant Cell Biotech Mol Biol. 2020; 15:44-56.
- Pannuti LER, Marchi LS, Baldin ELL. Use of vegetable powders as alternative to control of. Bol. San. Veg Plagas. 2012; 38:33-40.
- 13. Tamgno BR and Tinkeu SLN. Utilisation des produits dérivés du neem Azadirachta indica A. Juss comme alternatifs aux insecticides synthétiques pour la protection des semences de maïs et de sorgho dans la Vallée du Logone. Sci Tech Dévet. 2014; 15:1-9.
- Nenaah GE. Bioactivity of powders and essential oils of three Asteraceae plants as post-harvest grain protectants against three major coleopteran pests. J Asia-Pac Ento. 2014; 17:701-709.
- 15. Diouf EHG, Diop M, Sène A, Samb A, Gueya S. Comparison of the Insecticidal Activities of Three Plants against Two Devastating Insects: *Callosobruchus maculatus* and Sitophilus zeamais. Open Acc Lib J. 2016; 3:1-13.
- 16. Nwosu LC, Ugagu GM, Eluwa AN, Obi OA, Adanyi DD, Okereke VA, Nzewuihi GU, Lawal IA, Uwalaka OA. Insecticidal Activities of Five Medicinal Plant Materials against *Callosobruchus Maculatus Fabricius* (Coleoptera: Chrysomelidae) Infesting Cowpea Seeds in Storage. Int J Biotechnol. 2018; 7:64-69.
- Neto EP de S, Andrade AB de A, Costa EM, Maracajia PB, Santos AB, Santos JLG, Pimenta TA. Effect of Neem Powder (*Azadirachta indica* A. Juss) on the Control of Cowpea Weevils [*Callosobruchus maculatus* (F.) (Coleoptera: Bruchidae)] in Cowpea Beans. J Exp Agric Int. 2019; 30:1-7.
- Kéita SM, Vincent C, Schmit JP, Arnason JT, Belanger A. Efficacy of essential oil of *Ocimum basilicum* L. and O. *gratissimum* L. applied as an insecticidal fumigant and powder to control *Callosobruchus maculatus* (Fab.) [Coleoptera: Bruchidae]. J Stored Prod Res. 2001; 37:339-349.
- Singano CD, Mvumi BM, Stathers TE. Effectiveness of grain storage facilities and protectants in controlling stored-maize insect pests in a climate-risk prone area of Shire Valley, Southern Malawi. J Stored Prod Res. 2019; 83:130-147.
- 20. Adesina JM, Raghavendra A, Rajashekar Y, Ofuya TI. Potential use of Clerodendrum capitatum extracts and its formulation for

control of three major stored product beetles. Food Qual Saf. 2019; 3:179-185.

- Sulehrie MaQ, Golob P, Tran BMD, Farrell G. Effect of attributes of *Vigna spp*. on the bionomics of *Callosobruchus maculatus*. Entomol Exp Appl. 2003; 106:159-168.
- 22. Lale N. Stored product entomology and acarology in tropical Africa Mole Publications Mole Publications (Nig) Maiduguri. 2002. 204p.
- Raina AK. *Callosobruchus* spp. infesting stored pulses (grain legumes) in India and comparative study of their biology. Ind J Entomol. 1970; 32:303-310.
- 24. Tapondjou LA, Bouda H, Adler C, Fontem DA. The efficacy of powder and essential oil from *Chenopodium ambrosioides* leaves as post-harvest grain protectants against six-stored product beetles. J Stored Prod Res. 2002; 38:395-402.
- 25. Kumar P, Mishra S, Malik A, Satya S. The Insecticidal properties of Mentha species: a review. Ind Crops Prod. 2011; 34:802-817.
- Domingues PM and Santos L. Essential oil of pennyroyal (*Mentha pulegium*): Composition and applications as alternatives to pesticides-New tendencies. Ind Crops Prod. 139:111534.
- Picimbon J. Protéines liant les odeurs (OBP) et protéines chimiosensorielles (CSP): cibles moléculaires de la lutte intégrée. Biopesticides d'origine végétale Paris: Lavoisier Tec et Doc. 2002; 265-283.
- Allali A, Rezouki S, Louasté B, Nechad I, Eloutassi N, Fadli M. Investigation of vegetal bio-insecticides for the stored seeds. Int J Bot Stud. 2020; 5:219-224.
- Levinson H and Levinson A. Control of stored food pests in the ancient Orient and classical antiquity. J Appl Entomol. 1998; 122:137-144.
- Golob P. Use of Spices and Medicinals as Bioactive Protectants for Grains. Food & Agriculture Org., Rome, Italy. 1999; 137p.
- 31. Nenaah GE and Ibrahim SIA. Chemical composition and the insecticidal activity of certain plants applied as powders and

essential oils against two stored-products coleopteran beetles. J Pest Sci. 2011; 84:393-402.

- 32. Johnson F, Seri-Kouassi B, Aboua LR, Foua-Bi K. Utilisation de poudres et d\'extraits totaux issus de plantes locales des genres Ocimum sp. et Mentha sp. comme biopesticides dans la lutte contre *Callosobruchus maculatus* FAB. Agronomie Africaine. 2006; 18:221-233.
- Khalfi O, Sahraoui N, Bentahar F, Boutekedjiret C. Chemical composition and insecticidal properties of *Origanum glandulosum* (Desf.) essential oil from Algeria. J Sci Food Agric. 2008; 88:1562-1566.
- Adedire CO and Lajide L. The Toxicity and the oviposition deterrency of some plant extracts on cowpea storage bruchid, *Callosobruchus maculatus Fabricius*. J Plant Dis Prot. 1999; 106: 647-653.
- 35. Asawalam EF and Emosairue S. Comparative efficacy of Piper guineense (Schum and Thonn) and pirimiphos methyl on Sitophilus zeamais (Motsch.). Trop Subtrop Agroeco. 2006; 6:143-148.
- 36. Asawalam E, Emosairue S, Ekeleme F, Wokocha R. The Insecticidal effects of powdered parts of Eight Nigerian plant species against maize weevil Sitophilus zeamais motschulsk (Coleaoptera: Curculionidae). Nig Agric J. 2006; 37:106-116.
- 37. Francedil T, Michel JDP, Lambert SM, Ndifor F, Vyry WN, Henri AZ, Chantal M. Comparative essential oils composition and insecticidal effect of different tissues of Piper capense L., Piper guineense Schum. et Thonn., Piper nigrum L. and Piper umbellatum L. grown in Cameroon. Afr J Biotech. 2009; 8:424-431.
- Ukeh DA, Birkett MA, Bruce TJ, Allan EJ, Pickett JA, Mordue AJ. Behavioural responses of the maize weevil, Sitophilus zeamais, to host (stored-grain) and non-host plant volatiles. Pest Mana Sci. 2010; 66:44-50.